

Step-by-step Guide for Donation via PayNow





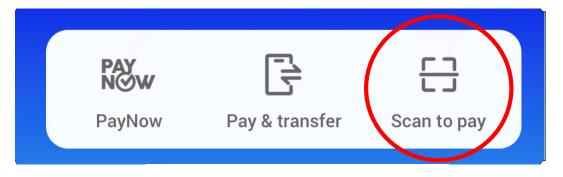
Donation via PayNow

 Donors can make a donation via PayNow to Student Financial Aid Fund by scanning the QR code or by keying in the Unique Entity Number (UEN) 200604346E.

Participating banks include Citibank, DBS/POSB, HSBC,
Maybank, OCBC, Standard Chartered, UOB, ICBC and BOC.



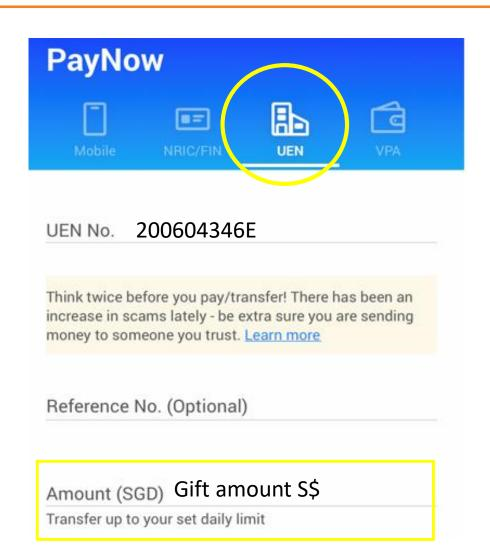
Donation via PayNow





OR

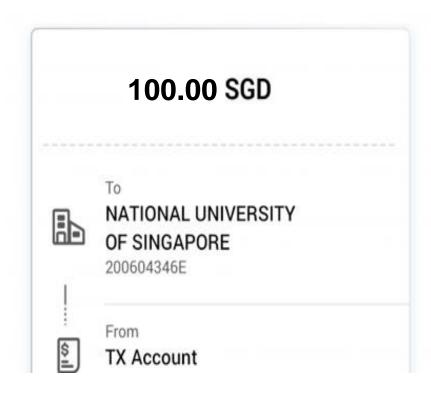
- 1. Launch your mobile banking application.
- 2. Click on "Scan & Pay" and scan the PayNow QR or click on "PayNow", select UEN and key in 200604346E.





Donation via PayNow

Review and confirm

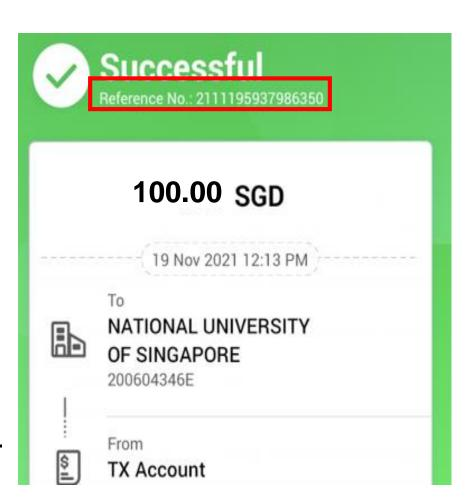


3. Please confirm the donation amount and UEN details.

4. Done! Thank you so much for your generosity.

If you wish to receive tax deduction, kindly take a screenshot of the successful transaction or the Reference No. and submit via link below.

https://bit.ly/DukeNUSForm





hankow

